2021-22 NJ Start Strong Statewide Comparison by DFG

Date: January 2022



Table of Contents

- Section 1: ELA/Language Arts pg. 3
- Section 2: Mathematics pg. 17
- Section 3: Science pg. 34



Section 1 ELA/Language Arts



2021-22 Fall Start Strong

ELA/Language Arts

				# of d	istricts							# of re	esults			
Grade	Α	В	CD	DE	FG	GH	I	J	A	В	CD	DE	FG	GH	I	J
4	11	20	22	32	36	25	35	7	3,942	3,873	5,251	6,489	5,342	6,356	6,082	1,935
5	11	20	22	32	36	25	35	7	3,939	3,952	5,339	6,799	5,495	6,412	6,300	1,985
6	11	20	22	32	36	25	35	7	3,905	3,955	5,452	6,987	5,309	6,612	6,507	2,043
7	11	19	22	31	34	21	34	7	4,049	4,314	5,704	7,147	6,293	6,168	6,768	2,130
8	11	19	22	31	34	21	34	7	4,072	4,336	5,867	7,645	6,287	6,291	6,825	2,153
9	8	14	19	24	25	15	14	4	3,722	4,222	5,560	7,580	5,869	5,982	4,540	1,760
10	8	14	19	24	24	15	14	4	3,155	3,774	4,893	7,315	5,543	5,690	4,462	1,670
All Grades	11	23	24	37	41	28	37	7	26,796	28,460	38,122	50,003	40,156	43,537	41,491	13,678

Total # of Districts 208

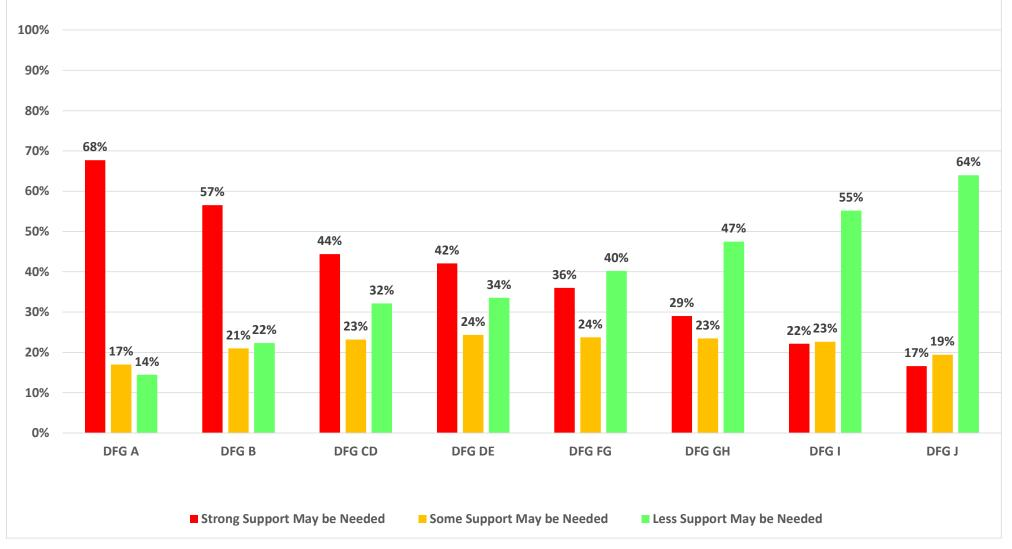
Total # of Results 282,243

2021-22 Fall Start Strong

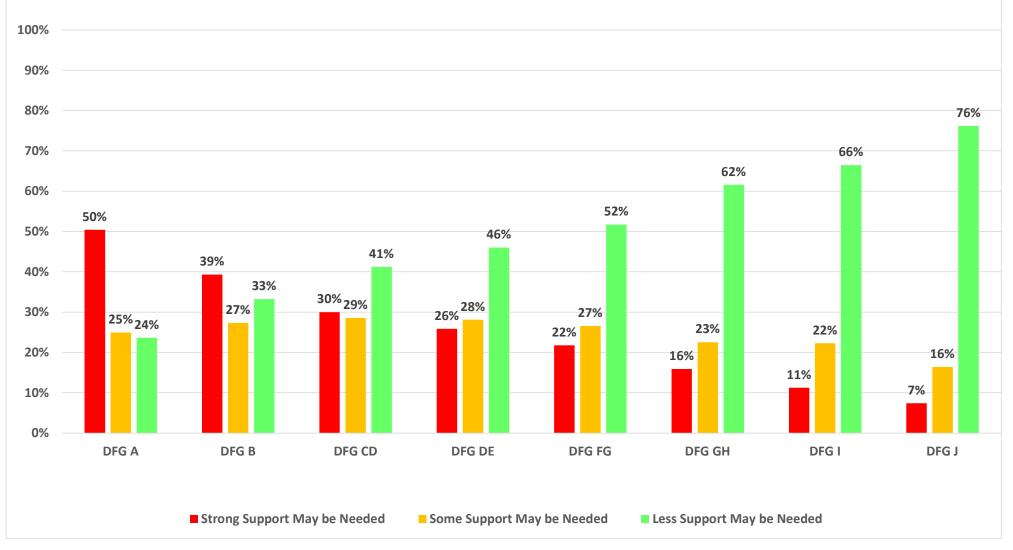
ELA/Language Arts

		% Stro	ong Su	pport	May be	e Need	led (Le	evel 1)			% Sor	ne Su	pport I	N ay be	Need	led (Le	vel 2)			% Les	s Sup	port M	ay be	Neede	ed (Lev	el 3)	
Grade	A	в	CD	DE	FG	GH	I	J	State- wide	A	в	CD	DE	FG	GH	I	J	State- wide	A	в	CD	DE	FG	GH	I	J	State- wide
4	68%	57%	44%	42%	36%	29%	22%	17%	42%	17%	21%	23%	24%	24%	23%	23%	19%	22%	14%	22%	32%	34%	40%	47%	55%	64%	37%
5	50%	39%	30%	26%	22%	16%	11%	7%	27%	25%	27%	29%	28%	27%	23%	22%	16%	25%	24%	33%	41%	46%	52%	62%	66%	76%	48%
6	55%	47%	39%	34%	31%	23%	19%	13%	33%	23%	26%	28%	28%	29%	25%	24%	24%	26%	21%	27%	33%	38%	41%	52%	58%	62%	41%
7	47%	37%	33%	28%	26%	20%	15%	11%	28%	26%	27%	26%	26%	25%	23%	21%	16%	25%	26%	36%	41%	46%	49%	57%	64%	72%	47%
8	53%	43%	35%	31%	27%	21%	16%	10%	31%	18%	20%	21%	22%	21%	19%	18%	15%	20%	27%	38%	43%	46%	52%	60%	67%	75%	50%
9	48%	43%	37%	33%	31%	25%	19%	10%	32%	15%	16%	17%	16%	15%	14%	13%	10%	15%	32%	40%	45%	50%	54%	61%	68%	80%	54%
10	44%	39%	31%	28%	26%	21%	15%	7%	26%	21%	21%	21%	21%	21%	19%	17%	14%	20%	33%	40%	47%	49%	53%	60%	67%	78%	55%
All Grades	52%	43%	36%	32%	28%	22%	17%	11%	30%	21%	23%	24%	24%	23%	21%	20%	17%	22%	25%	34%	40%	44%	49%	57%	63%	72%	48%

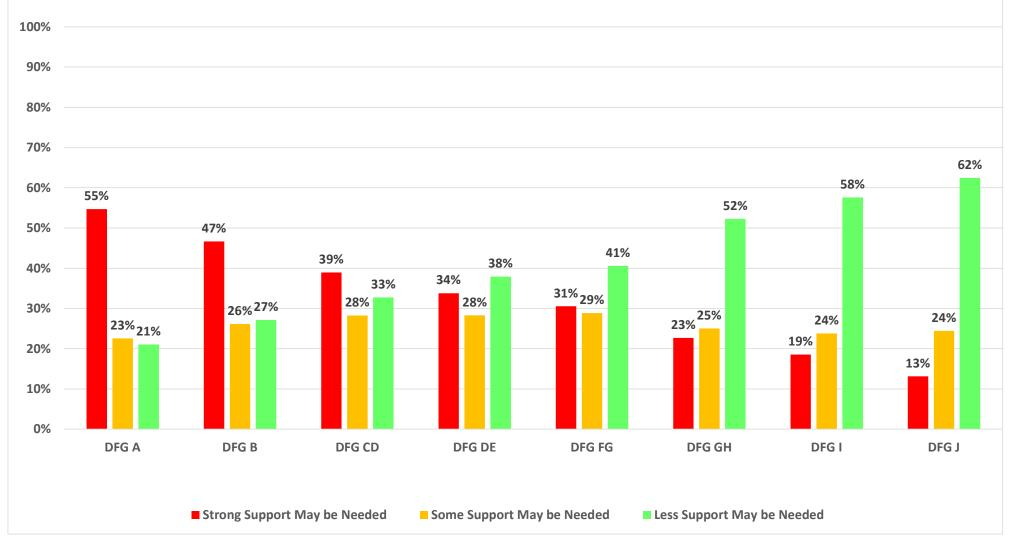
Distribution by Achievement Level



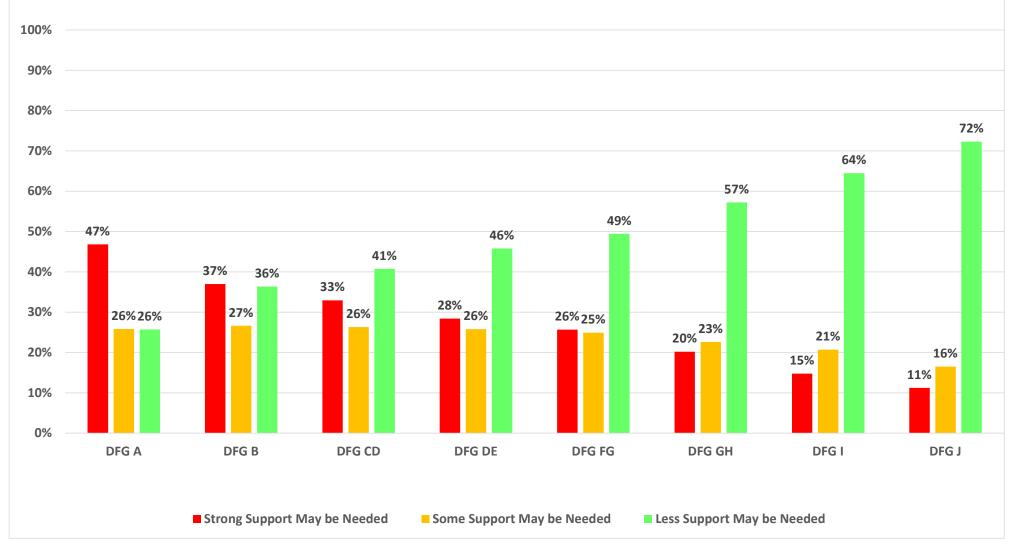
Distribution by Achievement Level



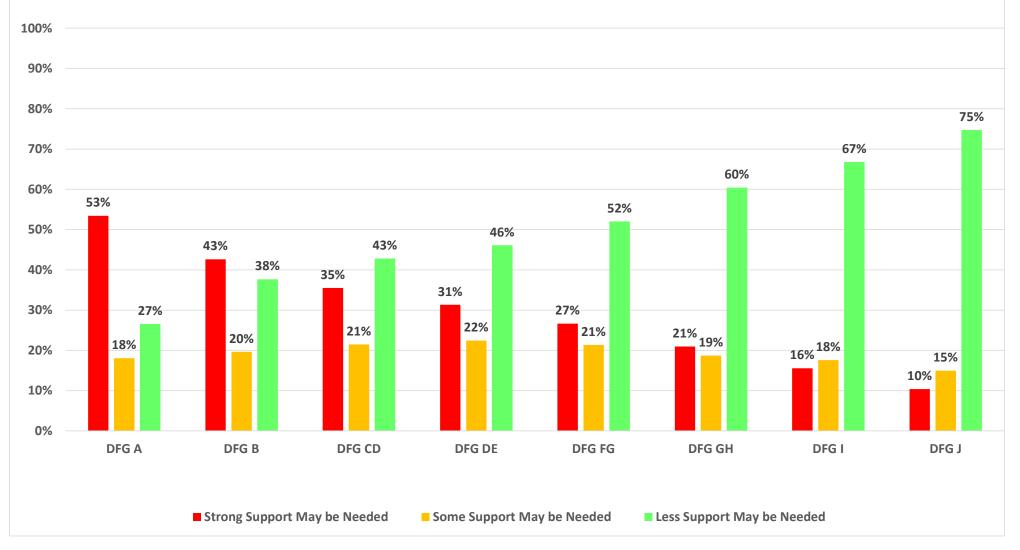




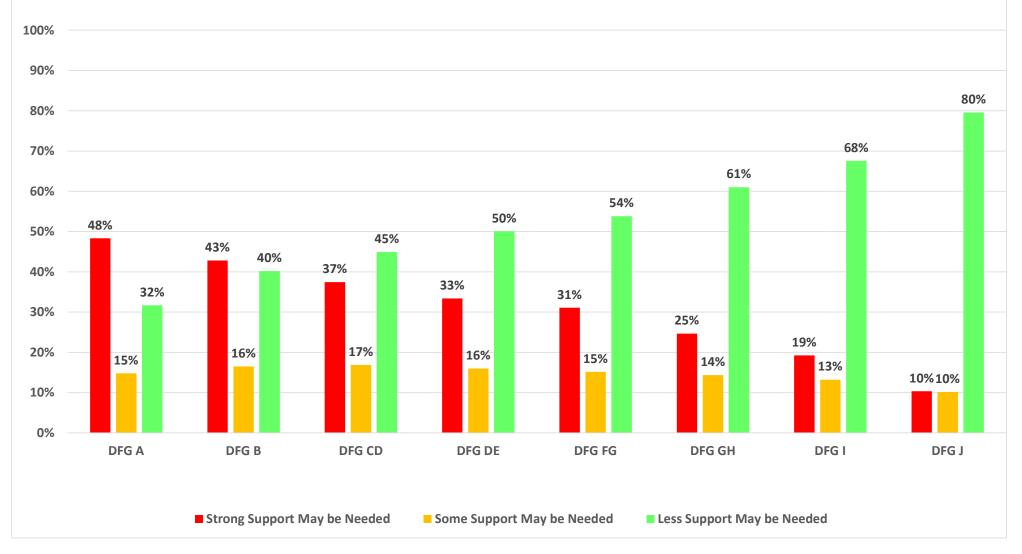
Distribution by Achievement Level



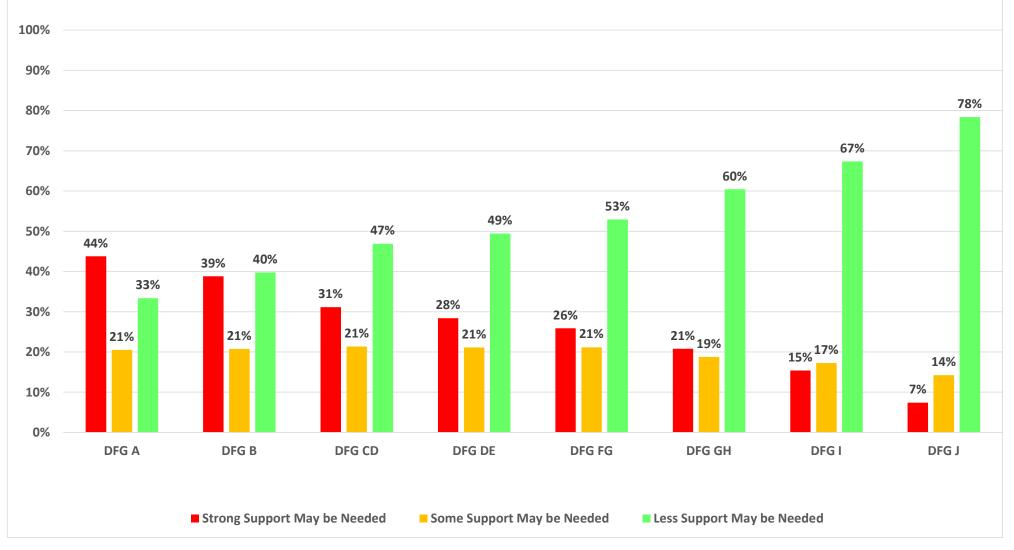


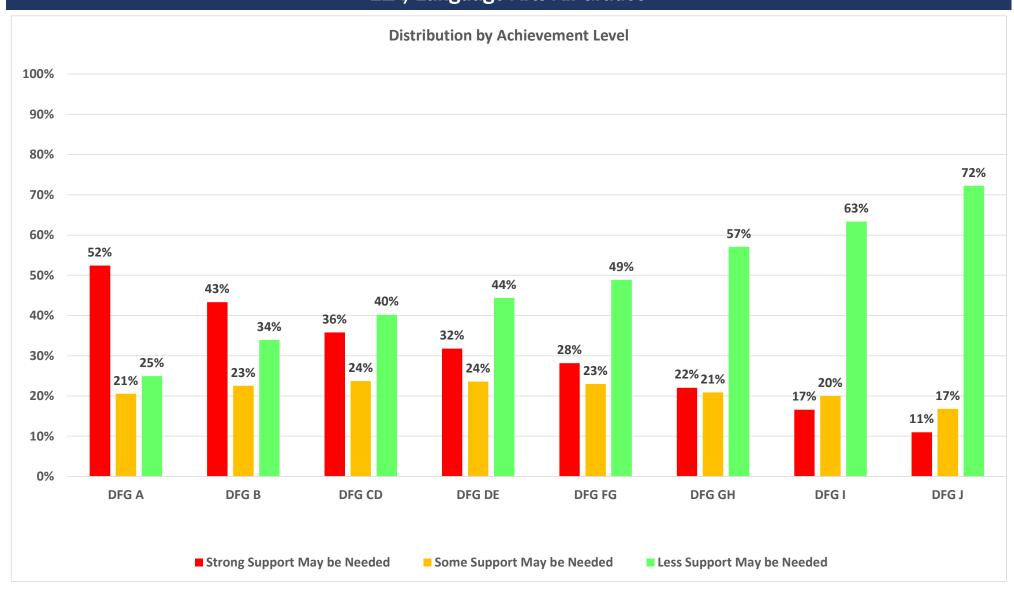


Distribution by Achievement Level



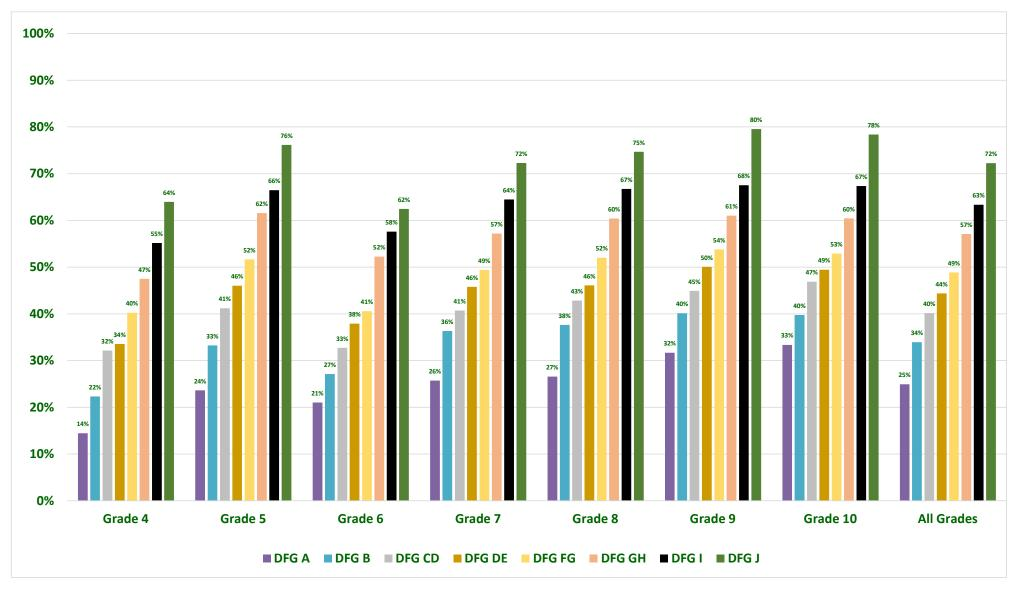
Distribution by Achievement Level





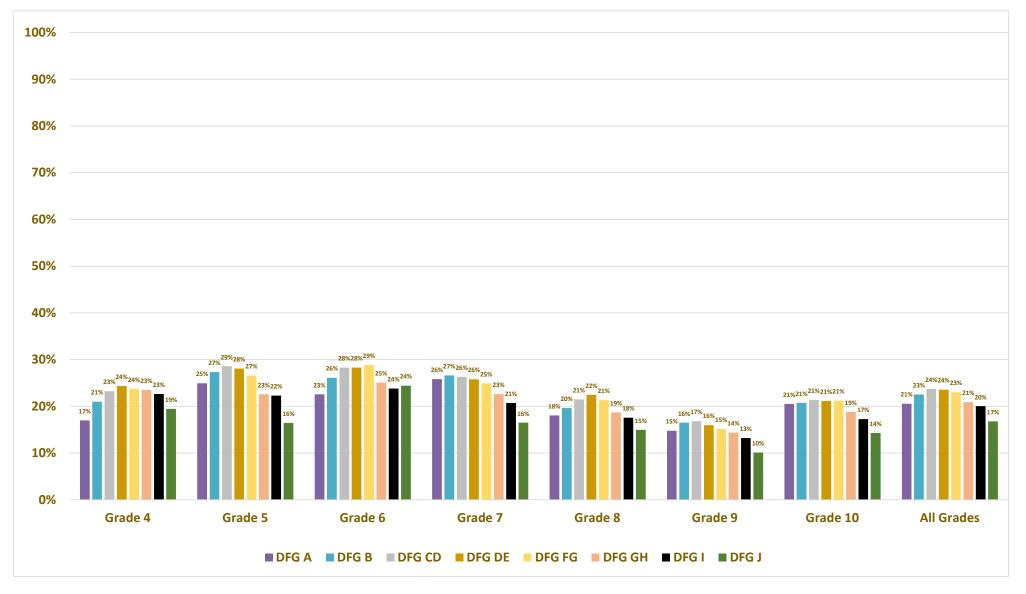
2021-22 Fall Start Strong

ELA/Language Arts - Level 3 (Less Support May be Needed)



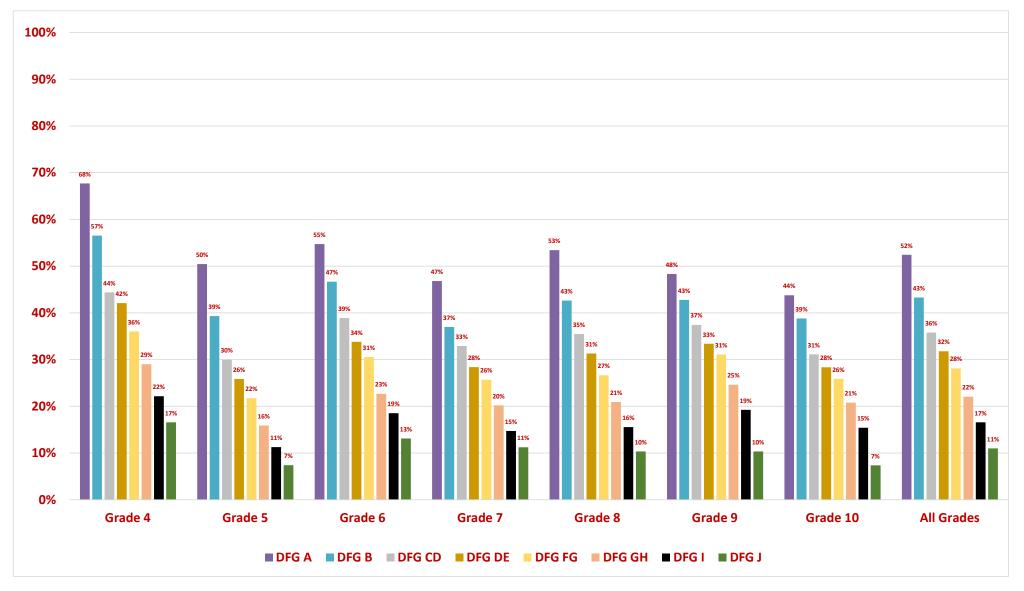
2021-22 Fall Start Strong

ELA/Language Arts - Level 2 (Some Support May be Needed)



2021-22 Fall Start Strong

ELA/Language Arts - Level 1 (Strong Support May be Needed)



Section 2 Mathematics



2021-22 Fall Start Strong

Mathematics

				# of di	istricts							# of r	esults			
Grade	Α	В	CD	DE	FG	GH	I	J	A	В	CD	DE	FG	GH	I	J
4	11	20	22	32	36	25	35	7	3,946	3,934	5,276	6,521	5,362	6,379	6,091	1,939
5	11	20	22	32	36	25	35	7	3,939	4,011	5,364	6,830	5,507	6,414	6,312	1,990
6	11	20	22	32	36	25	35	7	3,898	3,983	5,488	7,012	5,329	6,631	6,508	2,040
7	11	19	22	31	34	21	34	7	4,080	4,310	5,588	7,026	6,036	5,473	6,200	1,728
8	11	19	22	31	34	21	33	7	3,773	3,701	4,710	5,818	4,624	3,959	3,472	596
Alg I (MS)	7	14	18	25	28	17	30	6	343	676	1,189	1,873	1,755	2,435	3,319	1,356
Alg I (HS)	8	14	20	24	25	15	14	4	2,991	3,946	5,509	6,324	4,605	3,552	2,335	777
Geo (MS)	0	1	6	7	9	7	17	4	0	30	119	146	242	529	529	84
Geo (HS)	8	14	19	24	24	15	14	3	2,437	3,838	5,155	7,021	5,461	5,973	4,021	1,534
Algebra II	8	15	17	24	24	16	21	6	3,282	3,104	3,352	5,396	4,269	5,132	4,254	1,894
All Grades	11	23	25	37	41	28	37	7	28,689	31,533	41,750	53,989	43,190	46,477	43,041	13,938

Total # of Districts 208

Total # of Results 302,607



2021-22 Fall Start Strong

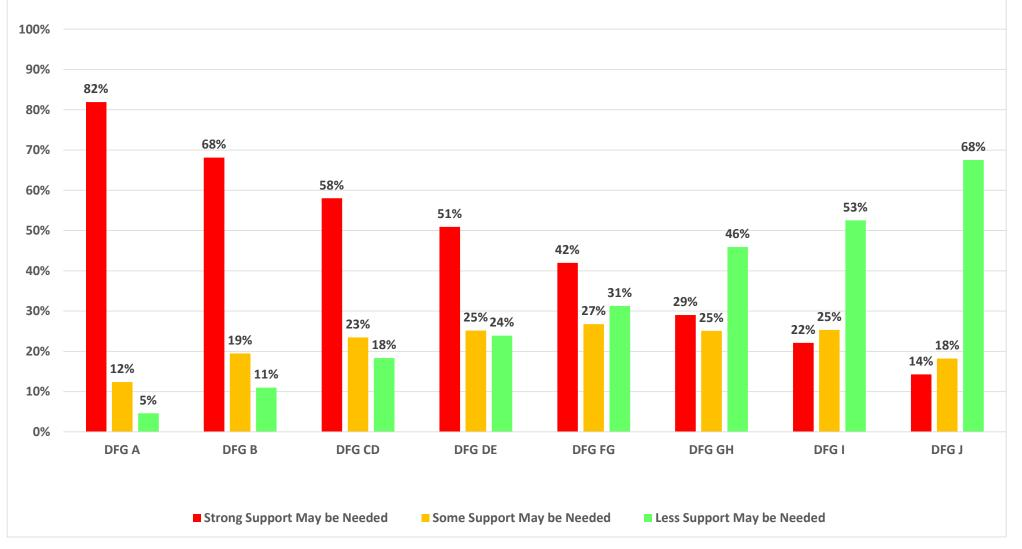
Mathematics

		% Stro	ong Su	pport	May be	e Need	led (Le	evel 1)			% Son	ne Sup	oport N	lay be	Need	ed (Le	vel 2)			% Les	s Supp	oort M	ay be	Neede	d (Lev	el 3)	
Grade	A	В	CD	DE	FG	GH	I	J	State- wide	A	В	CD	DE	FG	GH	I	J	State- wide	A	В	CD	DE	FG	GH	I	J	State- wide
4	82%	68%	58%	51%	42%	29%	22%	14%	49%	12%	19%	23%	25%	27%	25%	25%	18%	22%	5%	11%	18%	24%	31%	46%	53%	68%	29%
5	86%	75%	66%	57%	50%	37%	27%	16%	55%	9%	16%	20%	23%	26%	25%	26%	21%	21%	4%	8%	13%	19%	24%	39%	47%	63%	24%
6	83%	73%	67%	58%	51%	35%	27%	18%	54%	12%	18%	22%	26%	29%	29%	30%	26%	24%	3%	8%	11%	16%	20%	35%	43%	56%	22%
7	70%	56%	50%	42%	37%	28%	20%	14%	43%	21%	30%	33%	36%	38%	37%	37%	32%	33%	6%	13%	17%	22%	25%	34%	43%	54%	24%
8	66%	58%	51%	50%	40%	36%	28%	27%	47%	25%	31%	36%	36%	40%	41%	42%	33%	35%	7%	10%	13%	14%	20%	23%	30%	40%	18%
Alg I (MS)	72%	45%	47%	35%	38%	25%	31%	19%	33%	20%	32%	31%	35%	35%	33%	32%	27%	32%	7%	23%	22%	30%	27%	42%	37%	54%	34%
Alg I (HS)	79%	77%	75%	71%	66%	63%	62%	45%	69%	12%	17%	19%	21%	25%	25%	29%	34%	22%	2%	5%	5%	7%	9%	12%	9%	21%	8%
Geo (MS)	-	23%	10%	7%	7%	5%	1%	0%	5%	-	40%	26%	11%	21%	10%	5%	4%	12%	-	37%	64%	82%	72%	84%	94%	96%	84%
Geo (HS)	72%	64%	57%	53%	45%	39%	32%	14%	48%	17%	21%	25%	25%	26%	25%	29%	16%	24%	8%	14%	17%	21%	29%	36%	38%	70%	27%
Algebra II	64%	46%	37%	30%	27%	24%	16%	9%	31%	25%	31%	33%	33%	32%	27%	27%	21%	29%	9%	21%	27%	36%	41%	49%	57%	70%	40%
All Grades	76%	65%	58%	51%	44%	34%	27%	17%	47%	17%	23%	26%	28%	31%	29%	30%	24%	27%	5%	11%	15%	20%	25%	37%	43%	59%	25%

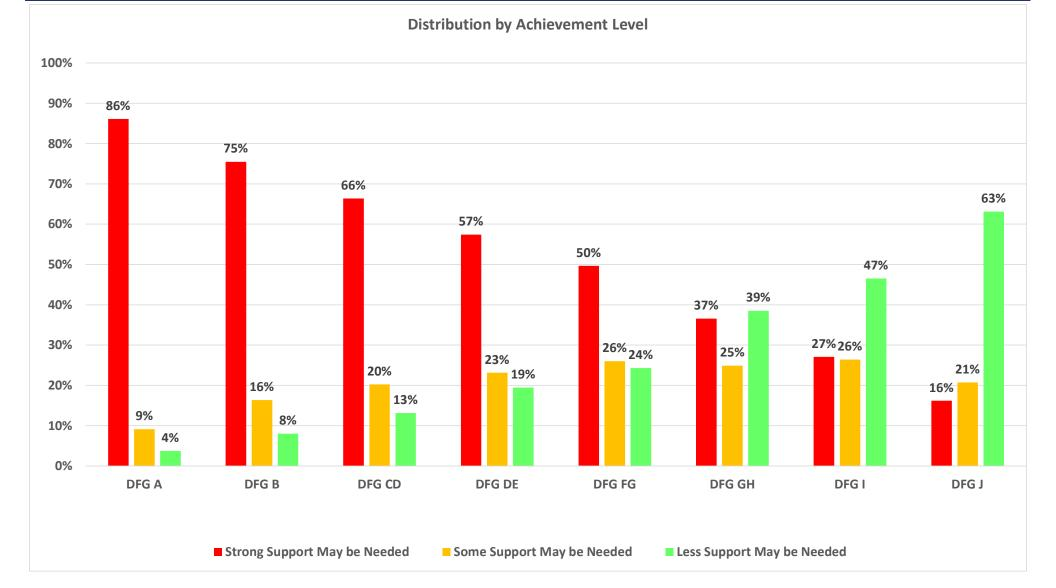
Algebra and Geometry calculations are based on the aggregate of LinkIt! partner districts' data as NJDOE state averages are not disaggregated by Middle and High school grade spans.

Comparison by DFG 2021-22 Fall Start Strong Mathematics Grad<u>e 4</u>



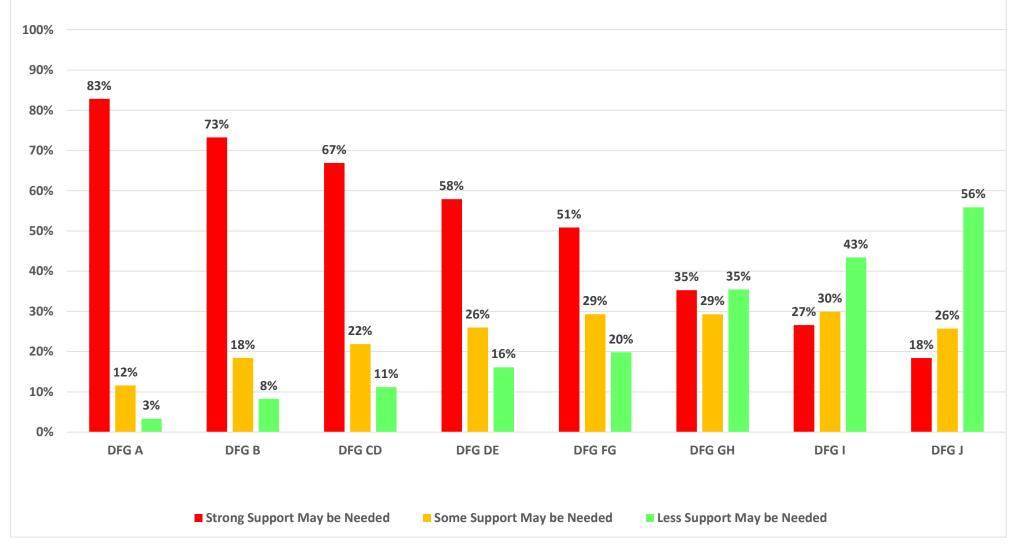


Comparison by DFG 2021-22 Fall Start Strong Mathematics Grade 5



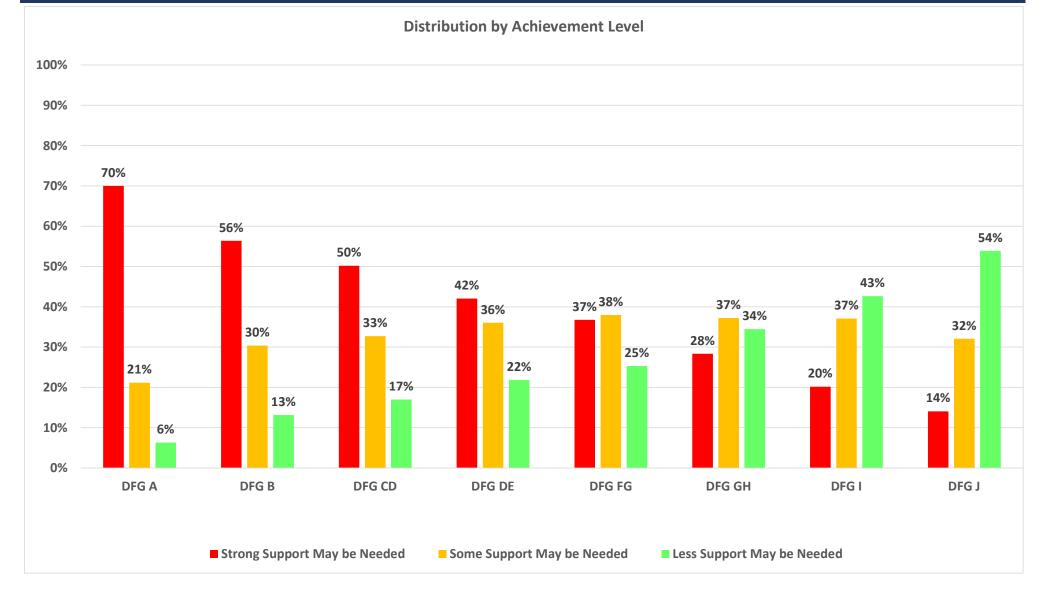
Comparison by DFG 2021-22 Fall Start Strong Mathematics Grade 6

Distribution by Achievement Level



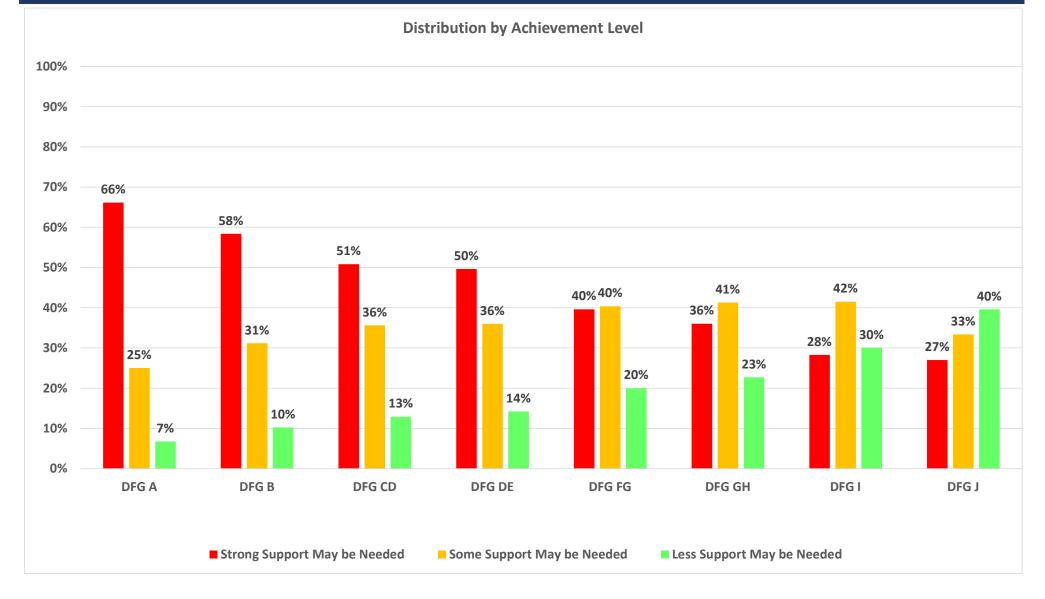
Comparison by DFG 2021-22 Fall Start Strong

Mathematics Grade 7

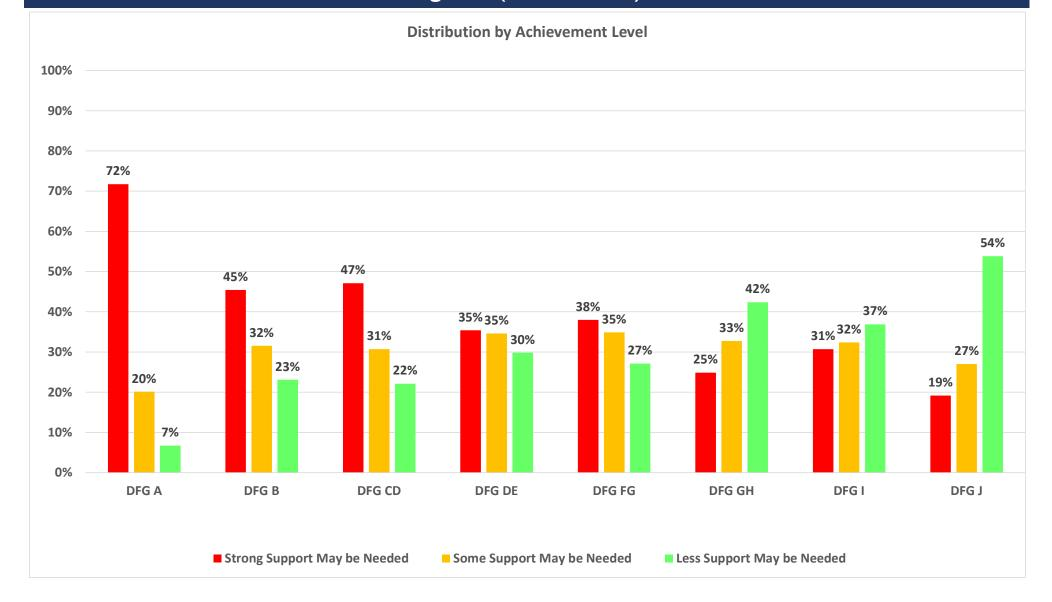


Comparison by DFG 2021-22 Fall Start Strong

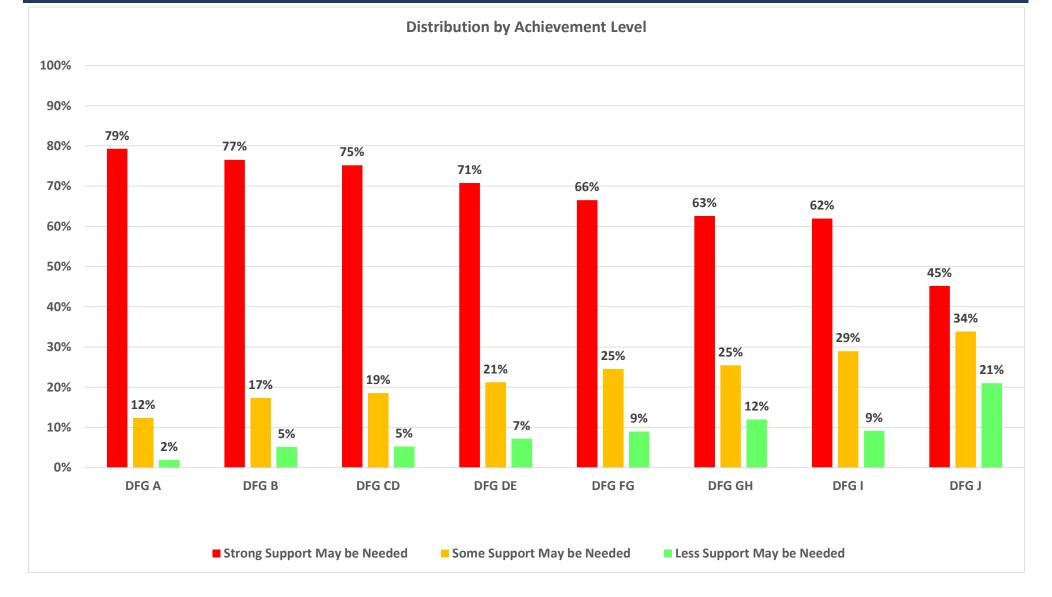
Mathematics Grade 8



Comparison by DFG 2021-22 Fall Start Strong Algebra I (Middle School)

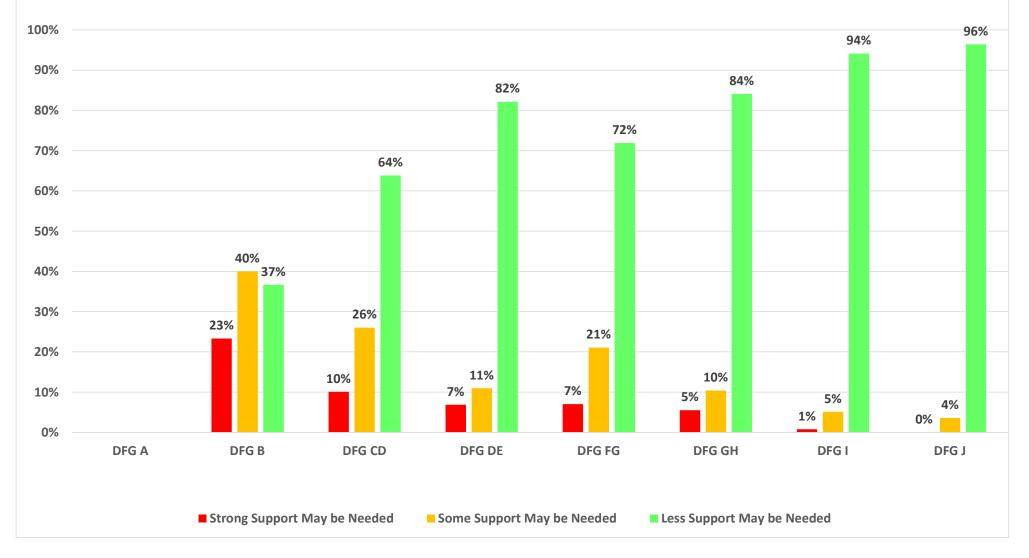


Comparison by DFG 2021-22 Fall Start Strong Algebra I (High School)



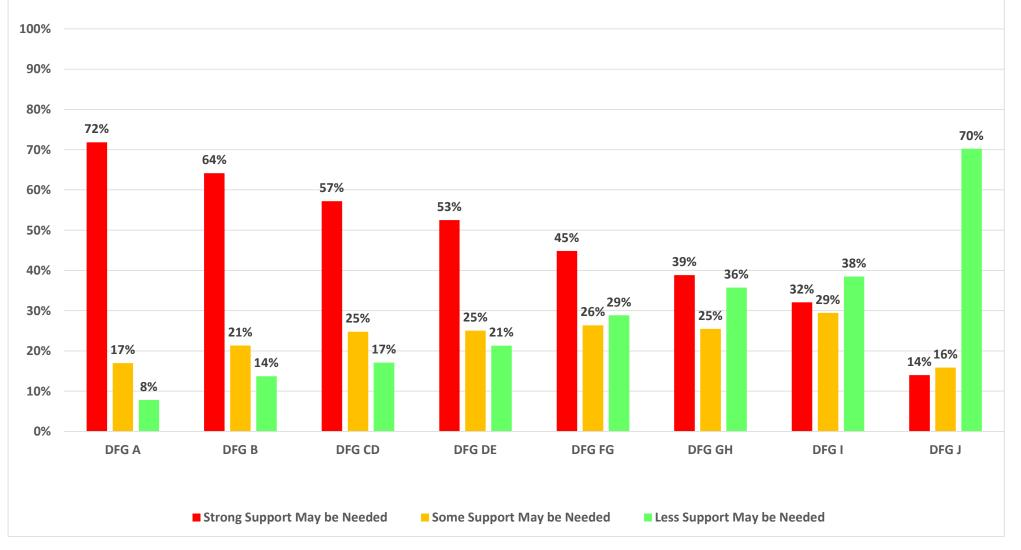
Comparison by DFG 2021-22 Fall Start Strong Geometry (Middle School)

Distribution by Achievement Level



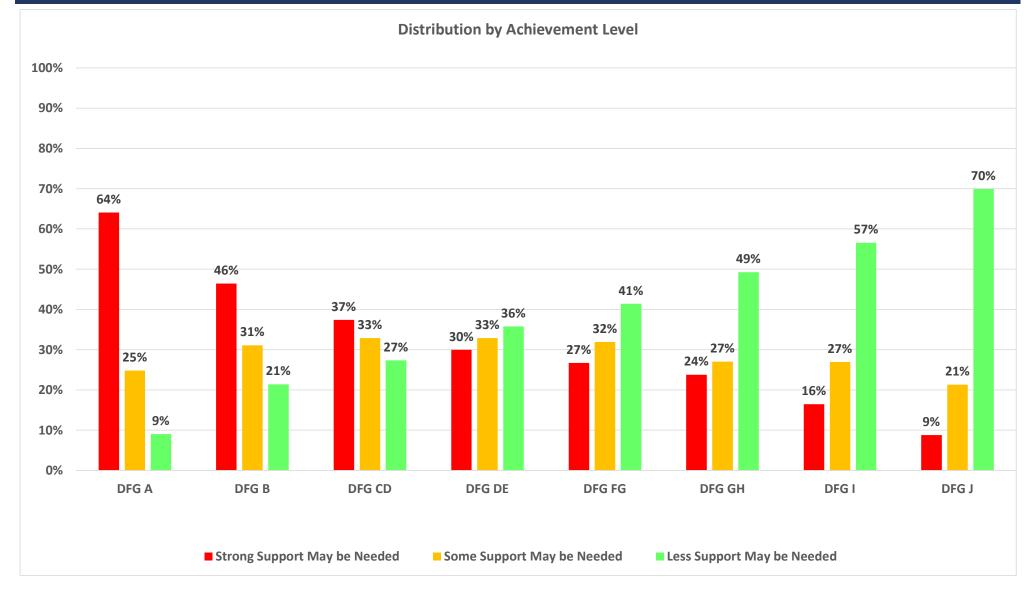
Comparison by DFG 2021-22 Fall Start Strong Geometry (High School)



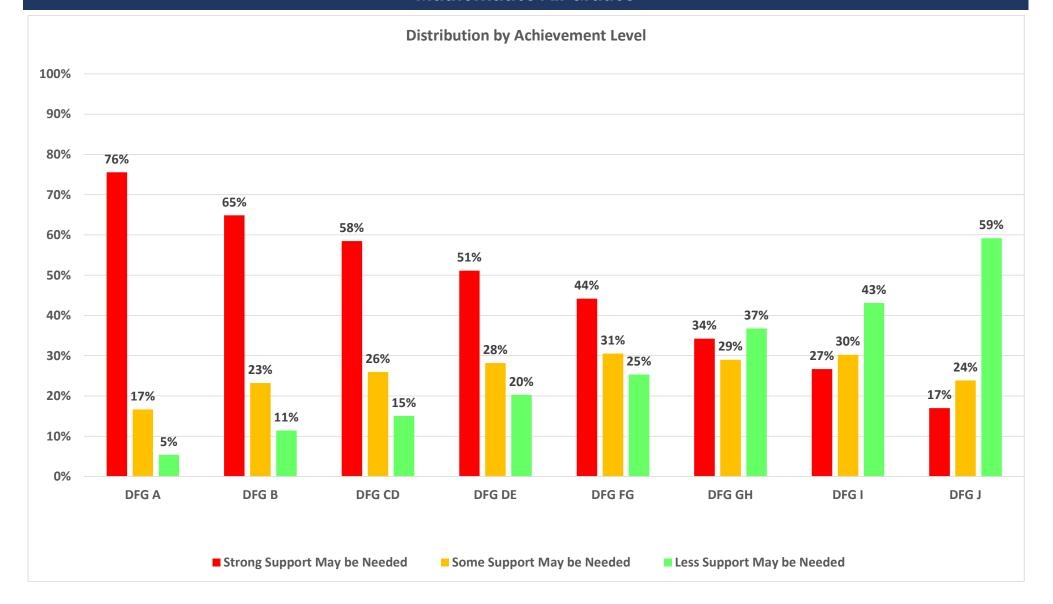


2021-22 Fall Start Strong

Algebra II

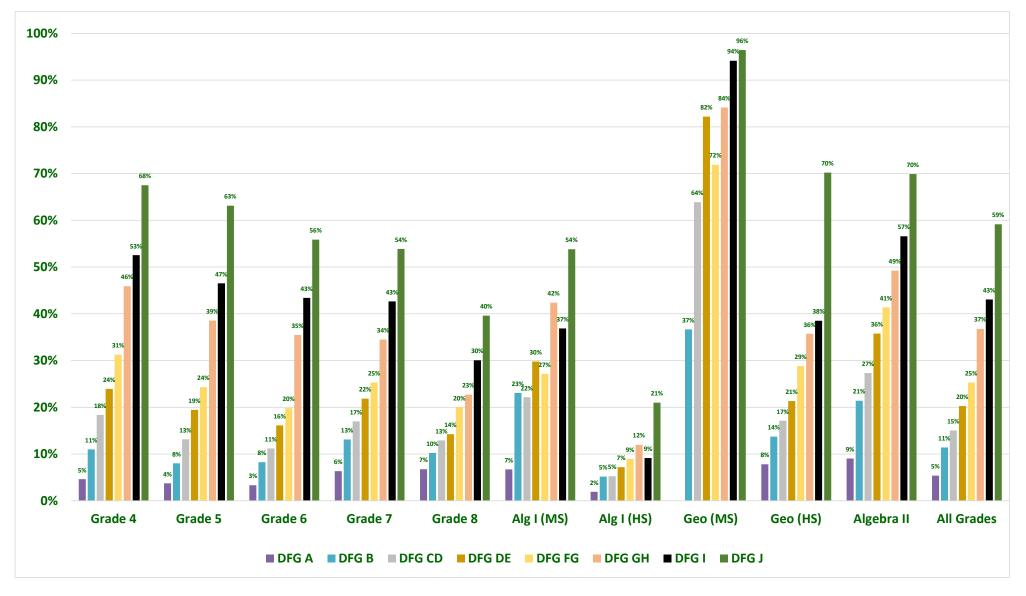


Comparison by DFG 2021-22 Fall Start Strong Mathematics All Grades



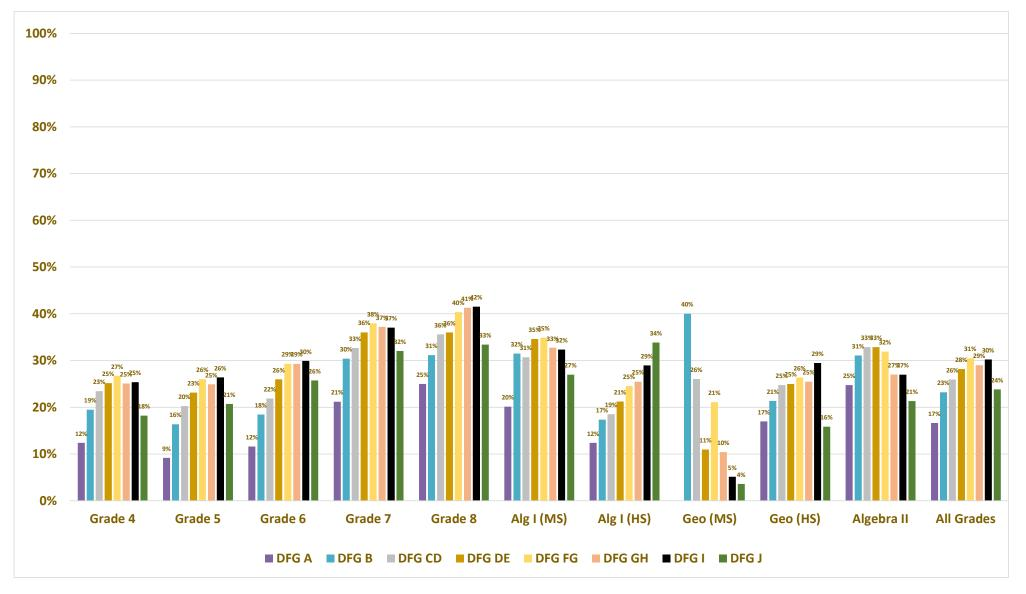
2021-22 Fall Start Strong

Mathematics - Level 3 (Less Support May be Needed)



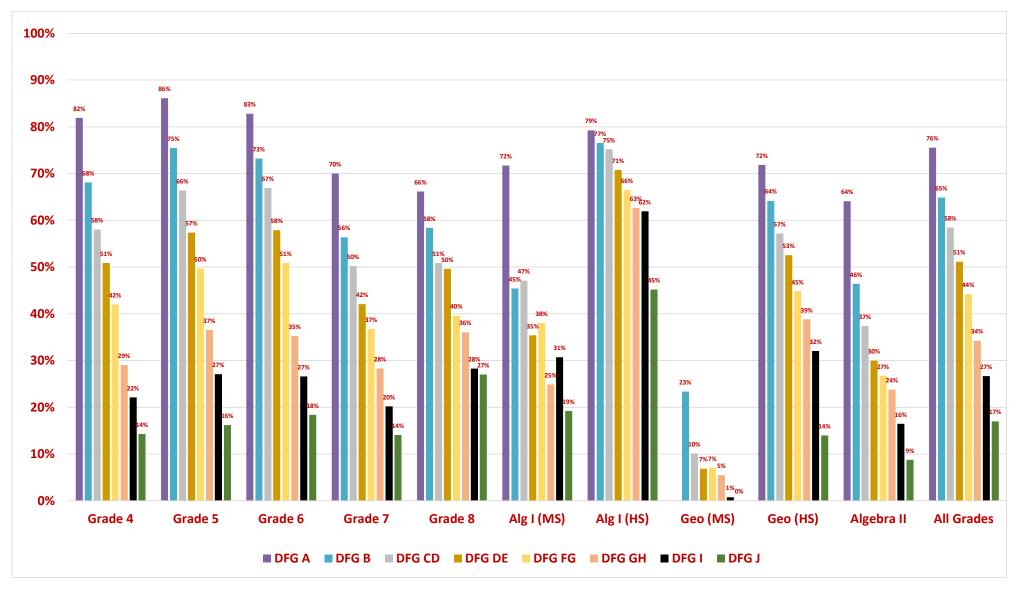
2021-22 Fall Start Strong

Mathematics - Level 2 (Some Support May be Needed)



2021-22 Fall Start Strong

Mathematics - Level 1 (Strong Support May be Needed)



Section 3 Science



2021-22 Fall Start Strong

Science

				# of d	istricts						# of r	esults				
Grade	Α	В	CD	DE	FG	GH	I	J	Α	В	CD	DE	FG	GH	I	J
6	11	20	22	32	36	25	35	7	3,869	3,975	5,477	7,006	5,296	6,602	6,502	2,031
9	8	14	19	24	25	15	14	4	3,624	4,272	5,519	7,569	5,799	5,906	4,535	1,758
12	8	14	19	24	24	15	14	4	2,797	3,531	4,812	7,496	5,098	5,629	4,028	1,667
All Grades	11	23	24	37	41	28	37	7	10,290	11,778	15,808	22,071	16,193	18,137	15,065	5,456

Total # of Districts 208

Total # of Results 114,798



2021-22 Fall Start Strong

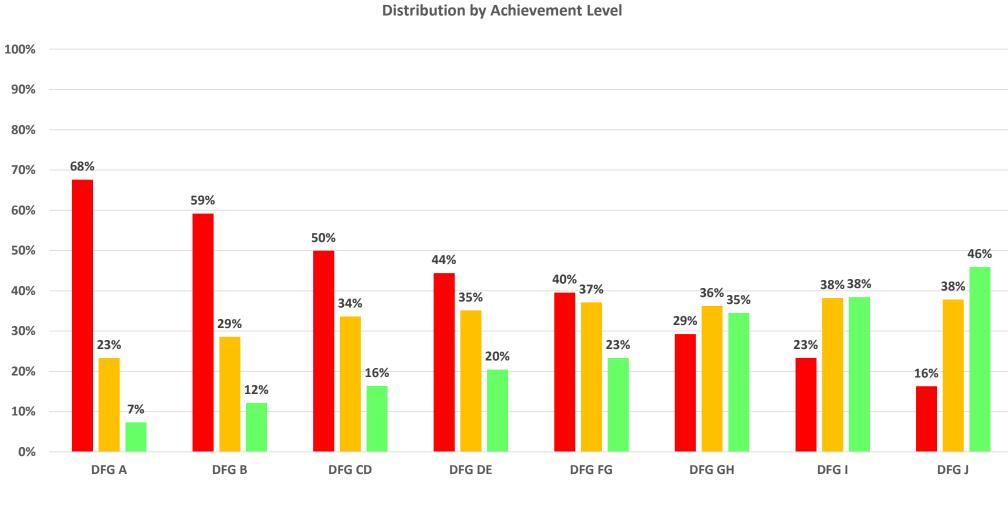
Science

		% Stro	ong Su	pport	May be	e Need	ed (Le	vel 1)			% Sor	ne Sup	oport N	lay be	Need	ed (Lev	/el 2)		% Less Support May be Needed (Level 3)										
Grade	A	В	CD	DE	FG	GH	I	J	State- wide	A	В	CD	DE	FG	GH	I	J	State- wide	A	В	CD	DE	FG	GH	I	J	State- wide		
6	68%	59%	50%	44%	40%	29%	23%	16%	41%	23%	29%	34%	35%	37%	36%	38%	38%	34%	7%	12%	16%	20%	23%	35%	38%	46%	24%		
9	64%	57%	52%	41%	41%	33%	24%	14%	41%	28%	36%	39%	45%	45%	46%	49%	44%	43%	4%	6%	8%	13%	14%	21%	27%	41%	15%		
12	72%	67%	59%	51%	50%	43%	30%	20%	50%	17%	20%	23%	26%	26%	26%	26%	21%	24%	8%	12%	16%	21%	24%	32%	43%	60%	25%		
All Grades	68%	61%	53%	46%	43%	35%	25%	17%	44%	23%	29%	32%	35%	36%	36%	38%	35%	34%	6%	10%	13%	18%	20%	29%	36%	49%	21%		

Science calculations are based on the aggregate of LinkIt! partner districts' data as NJDOE state averages are not currently available for science.

Comparison by DFG 2021-22 Fall Start Strong

Science Grade 6



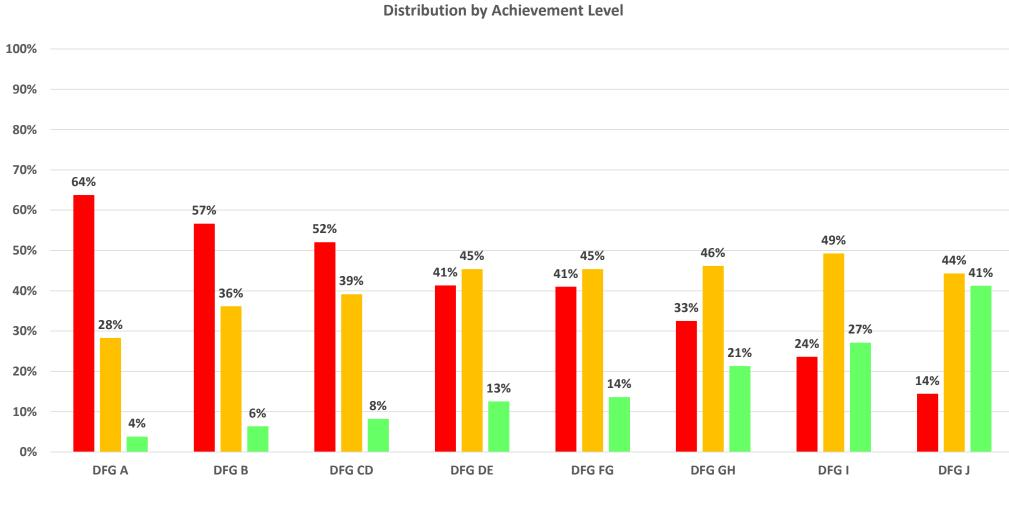
Strong Support May be Needed

Some Support May be Needed

Less Support May be Needed

Comparison by DFG 2021-22 Fall Start Strong

Science Grade 9



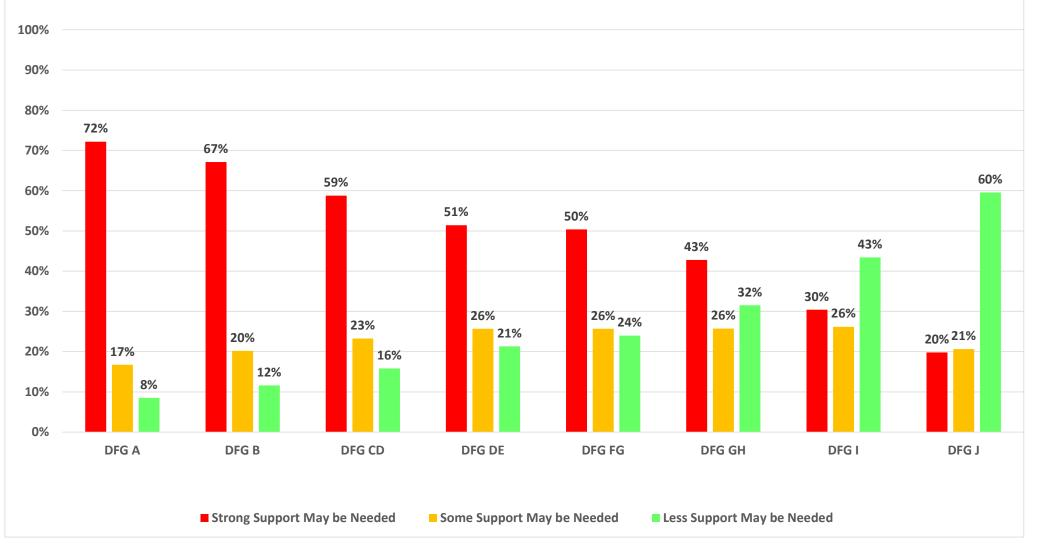
Strong Support May be Needed

Some Support May be Needed

Less Support May be Needed

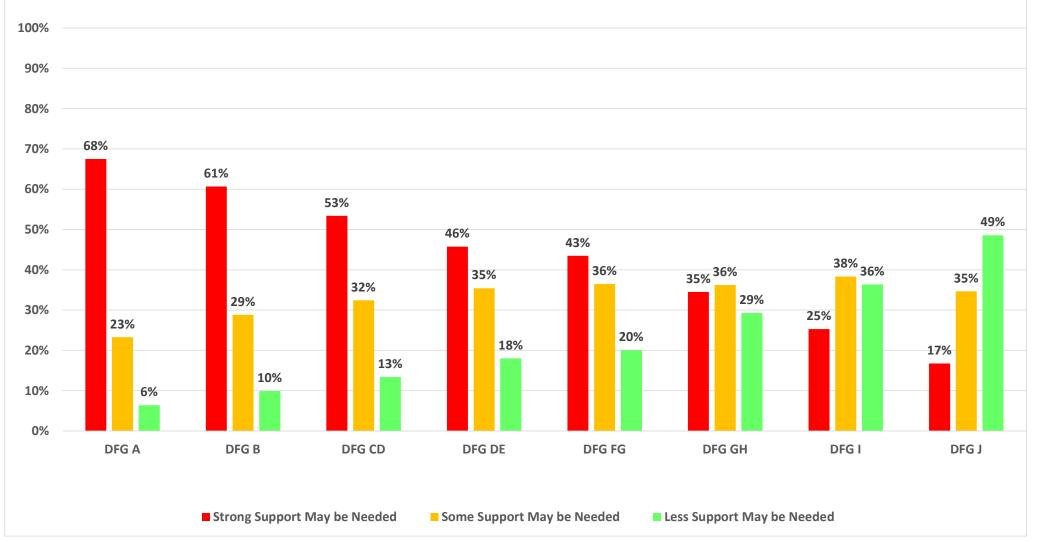
Comparison by DFG 2021-22 Fall Start Strong Science Grade 12

Distribution by Achievement Level



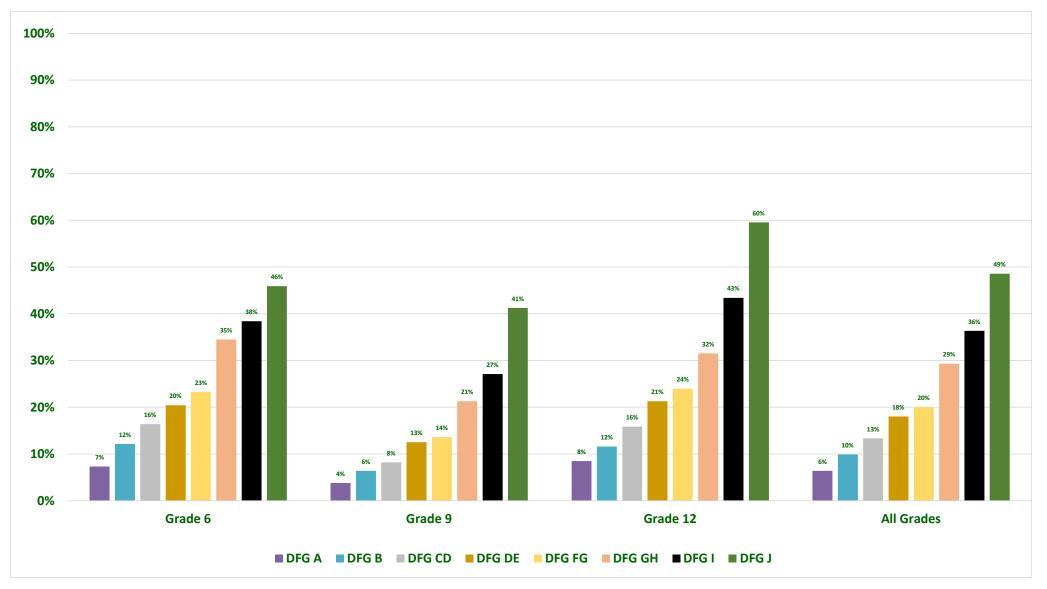
Comparison by DFG 2021-22 Fall Start Strong **Science All Grades**





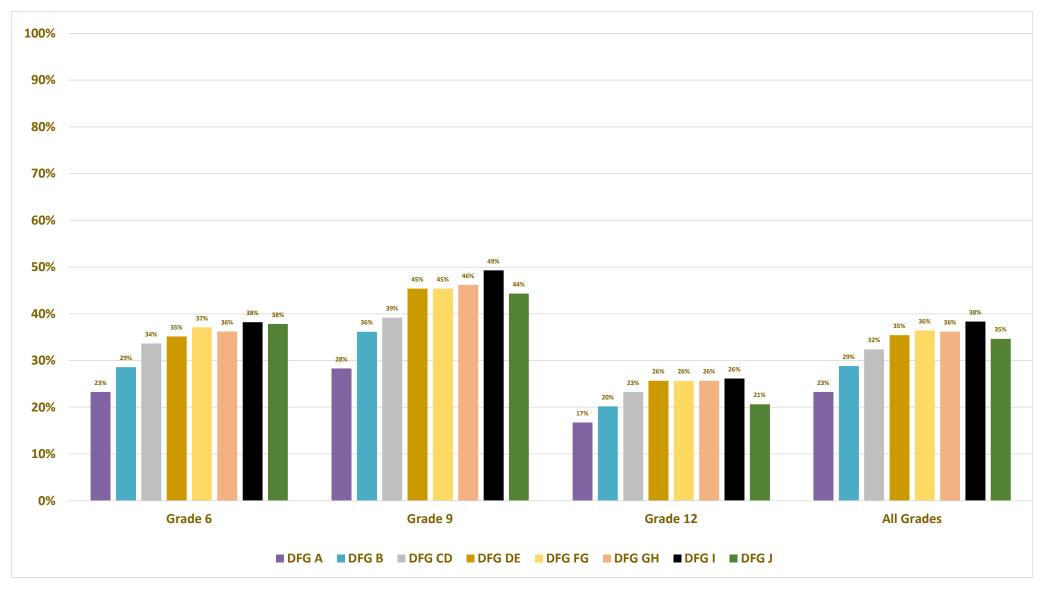
2021-22 Fall Start Strong

Science - Level 3 (Less Support May be Needed)



2021-22 Fall Start Strong

Science - Level 2 (Some Support May be Needed)



2021-22 Fall Start Strong

Science - Level 1 (Strong Support May be Needed)

